DEVELOP WATCHLISTS OF RELATIVELY-STROWS STOCKS THAT MAY RALLY in NEXT UPLES

RELATIVELY STRONG ENERGY STOCKS

Abraxas

Amerada Hess

Anadarko

BP

Burlington Resources

Smith Int'l

Vintage Petroleum

TRADES ONLY w/ TIGHT STOPS... Have moved a long way

Nuevo

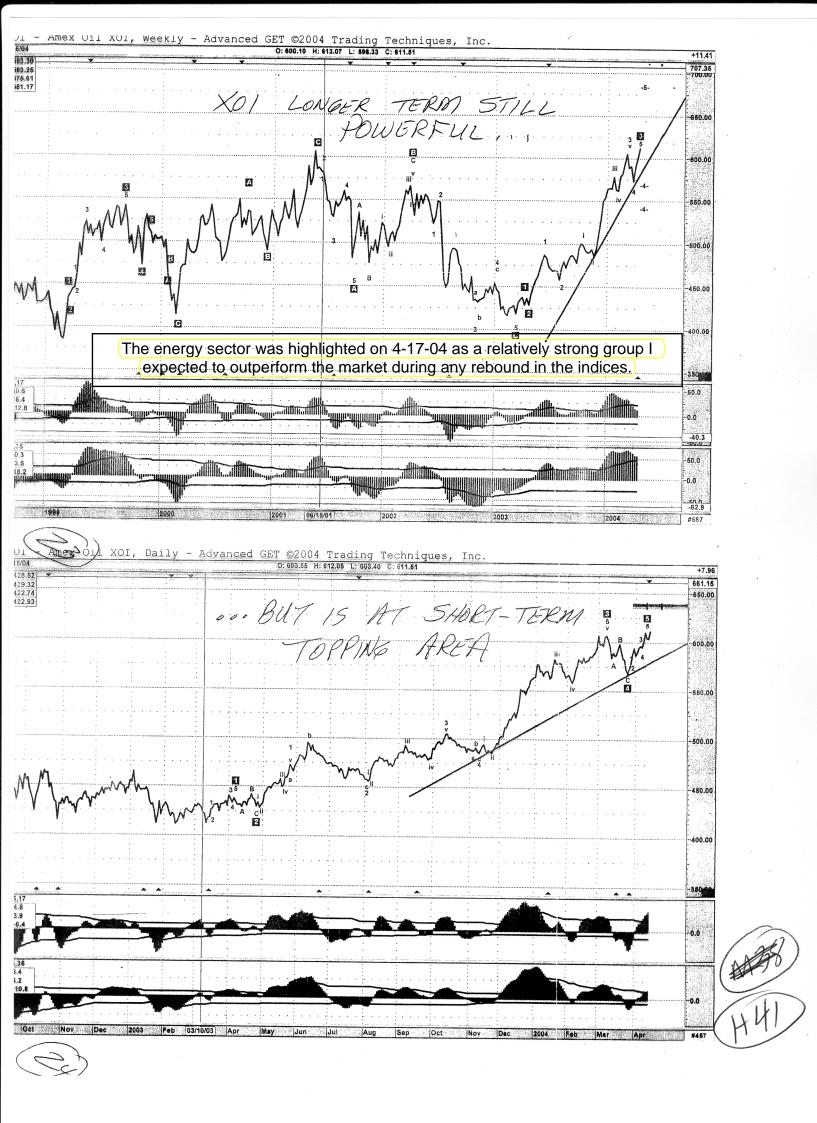
Occidental

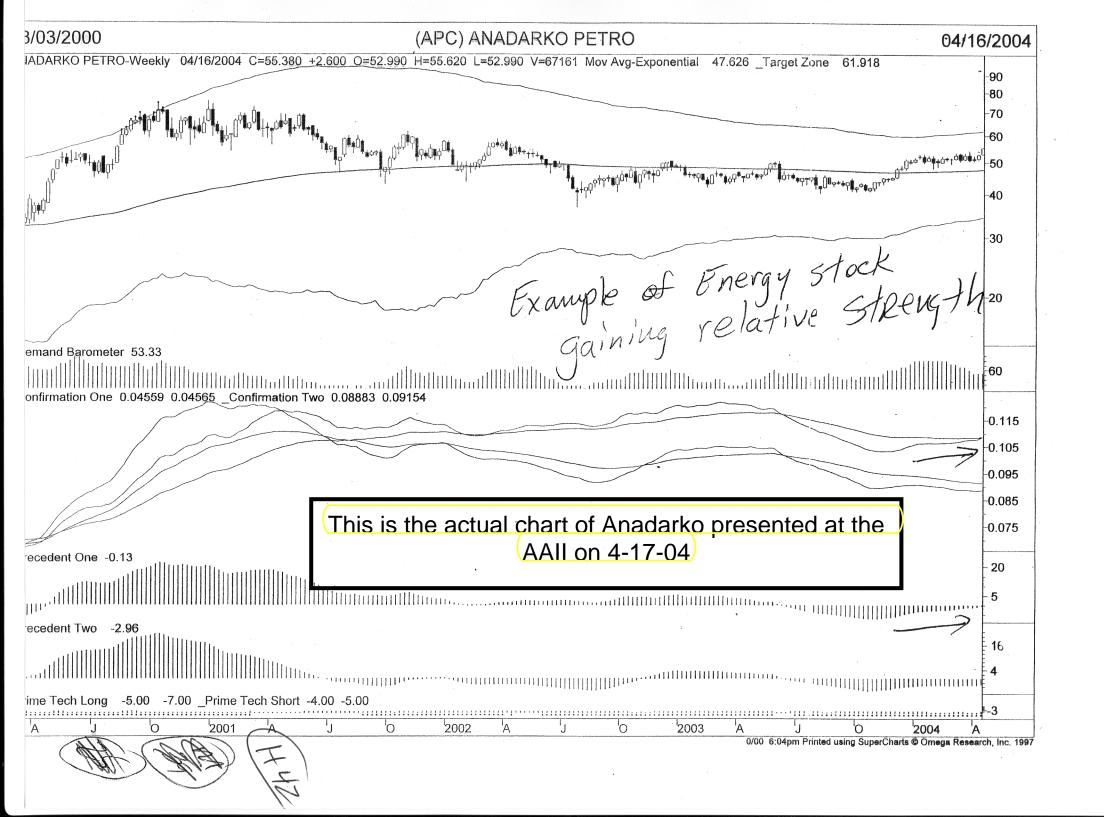
Sun Company

World Fuel Sycs

This is the actual stock watchlist page presented at the AAII(meeting 4-17-04. I indicated that an additional list of stocks AND sectors would be presented at the AAII Chicago Chapter meeting on 5-20-04

(From AAII REGIONAL 4-17-04 USE RELATIVE STRENGTH!)





SECTOR STOCKS TO WATCH

Note: These are strictly "trading candidates" in any sustained stock market rally.

NOT "buy and hold" investment candidates.

Initial stops on any trades should be set at 15% of entry price or less.

Note: overall shortage of attractive trade setups in otherwise "relatively attractive" industry groups may be an indication of more "stock weakness than meets the eye" and/or that in any rally, the participation will be narrower as indices reach new highs but the advance/ decline line fails to confirm.

Primary HEALTH CARE	2nd Group
	Allergan J & J Lilly Medtronic Polymedica

LEISURE

Aztar

Dover Downs

Gillette Hilton Marriott

Steiner Leisure

Yahoo

ENERGY

Anadarko

Amerada Hess

BP

Royal Dutch

Varco

Vintage Petroleum

COMPUTERS

Analog Devices

Akamai Corning Intel

(From AAII MONTHLY 5-20-04) Sector + Stockpicks **ELECTRONICS**

Altera

Maxim

BUS. SERVICES

Ceridian

Omnicom

CYCLICALS

Boeing

Lockheed

BIOTECH

Anika

Bio Cryst

Beckmen Coulter

Connetics Embrex Gilead

Immunomedics

Lab Corp Merck Vaxgen

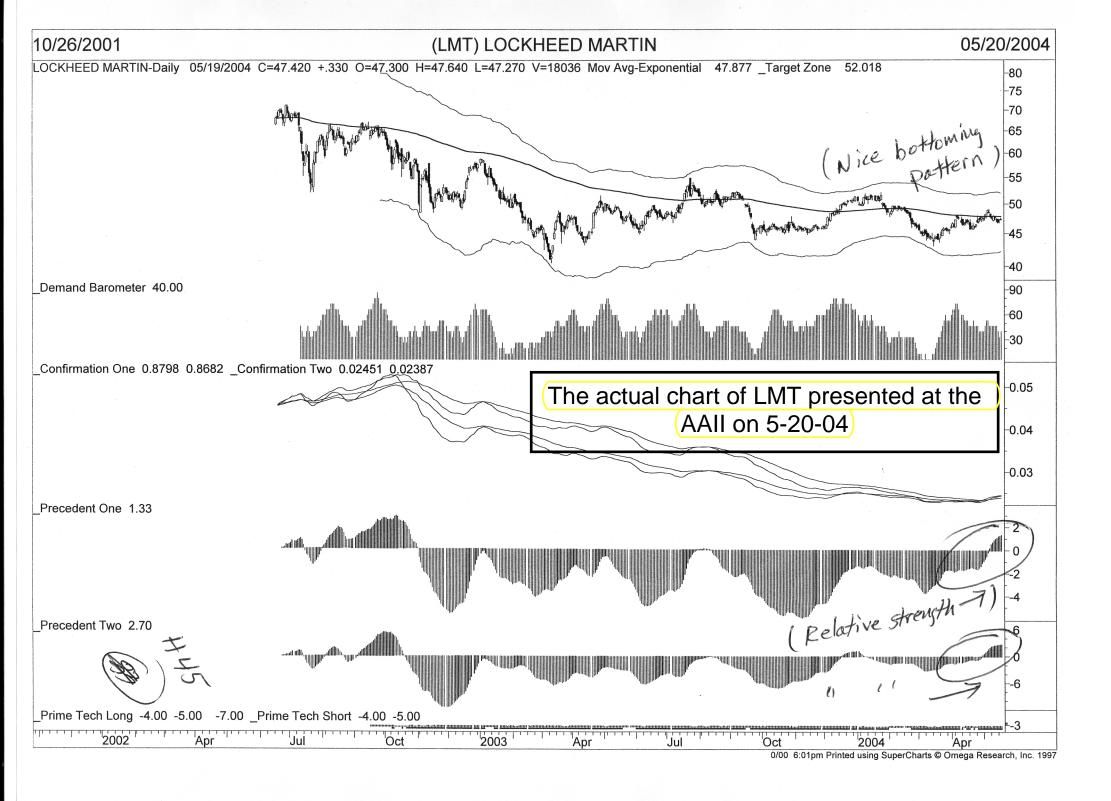
IND EQUIP.

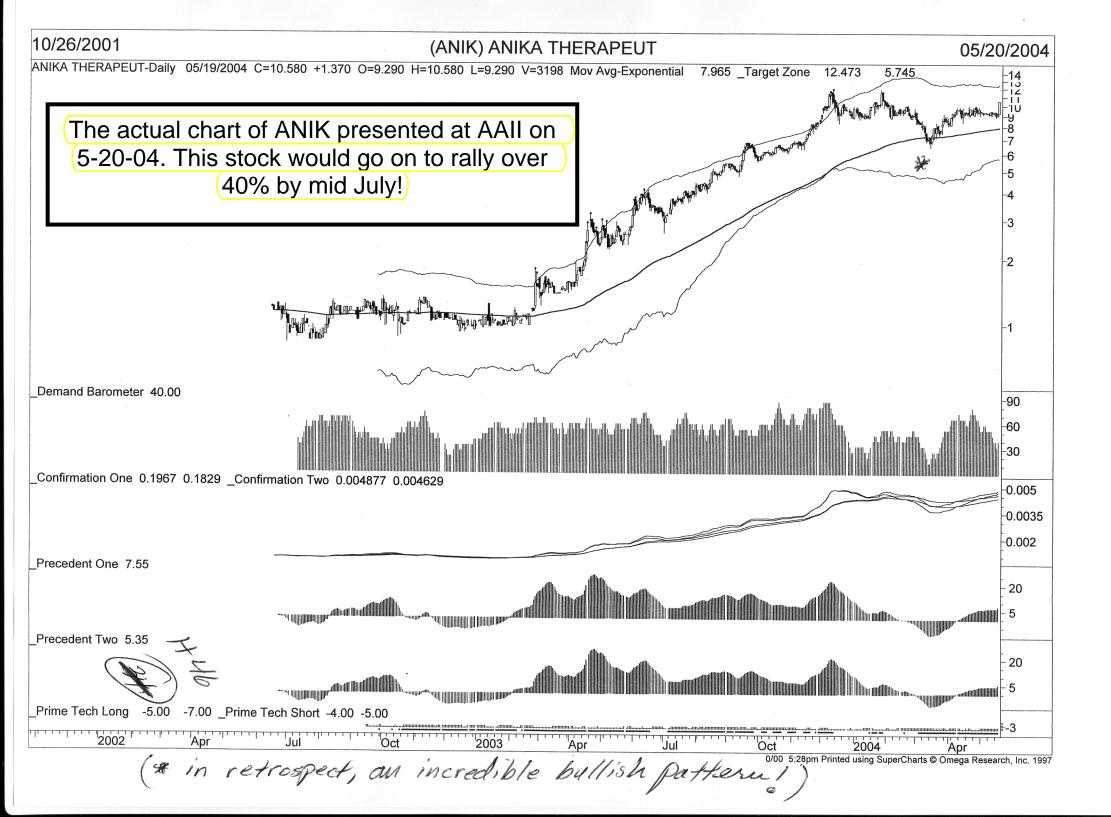
Boeing

Nacco

These are the actual stock and sector watchlist pages presented at the Chicago AAII on 5-20-04







STOCK PERFORMANCE REVIEW REGIONAL AAII MEETING, 4-17-04

		CLOSE	CLOSE	%
		4/19/04	<u>8/3/04</u>	CHANGE
APC	ANADARKO PETE.	55.74	60.03	7.7%
AHC	AMERADA HESS	66.72	83.60	25.3%
ABP	ABRAXAS			-20.0%
BP	BRITISH PETE.	53.93	56.75	5.2%
BR	BURLINGTON RSC.	34.22	38.50	12.5%
SII	SMITH INTL	54.50	57.61	5.7%
VPI	VINTAGE PETE.	15.36	16.62	8.2%
OXY	OCCIDENTAL	49.00	49.97	2.0%
SUN	SUN CO.	62.79	68.14	8.5%
INT	WORLD FUEL	42.10	37.84	-10.1%
		AVERAGE ABOVE:		4.5%
				V5.
	SPX	1135.82	1099.69	-3.2%
	OTC	2020.43	1859.42	-8.0%
	RUT	586.95	543.63	-7.4%

(NOTE: While it's nice to beat the market with positive returns, these meages results from relatively strong stocks are a further sign of internal market weakness as of 8-3-04!!)

Performance of the stock watchlist presented 4-17-04. Assuming entry at the close on Monday 4-19-04 and our typical stop loss of 20% or tighter.

Note that in an otherwise downtrending stock market, only two of the 10 picks failed to gain in price and the average outperformed the SPX by 7.7%, the OTC by 12.5% and the RU2000 by 11.9%!

H41

SECTOR and SECTOR STOCK REVIEW: AAII on 5-20-04

		CLOSE	CLOSE		%		
		5/21/04	7/13/04		CHANGE		
AGN	ALLERGAN	86.51	76.75		44 20/		
JNJ	JOHNSON n JOHNSO				-11.3%		•
LLY			55.38		0.8%		
	LILLY	71.98	68.43		-4.9%		
MDT	MEDTRONIC	47.66	49.08		3.0%		
PLMD	POLYMEDICA	28.30	30.01		6.0%	-1.39	%
AZR	AZTAR	24.33	26.79		10.1%		
DDE	DOVER DOWNS	10.75	10.70		-0.5%		
G	GILLETTE	41.60	42.60		2.4%		
HLT	HILTON	17.15	18.78		9.5%		
HMT	HOST MARRIOTT	11.87	12.53		5.6%		
MAR	MARRIOTT	48.56	49.85		2.7%		
STNR	STEINER	19.17	23.60		23.1%	7.6%	6
ADI	ANALOG DEV	48.08	42.72		-11.1%		
AKAM	AKAMAI	13.60	14.85		9.2%		
GLW	CORNING	11.90	12.05		1.3%		
INTC	INTEL	27.55	26.14		-5.1%		
ALTR	ALTERA	21.50	19.82		-7.8%		
CEN	CERIDIAN	21.14	20.80		-1.6%		
OMC	OMNICOM	79.05	69.35		-12.3%		
MXIM	MAXIM	47.38	47.97		1.2%	-3.3%	6
APC	ANADARKO	53.28	59.33		44 40/	/A A II E	logional an 4.47)
AHC	AMERADA HESS	69.76	80.68			(AAII I	Regional on 4-17)
RD	ROYAL DUTCH	48.34	51.78		15.7%		TI ()
VRC	VARCO	19.23			7.1%		The top-performing
VPI	VINTAGE PETE		23.47		22.0%	4 = 40	(energy sector and
VFI	VINTAGEPETE	14.07	16.98		20.7%	15.4%	APC, AHC, & VPI in
ANIK	ANIKA	10.76	15.37		42.8%		
BCRX	BIOCRYST	9.26	6.08	7 44	-20.0%		particular were also
BEC	BECKMAN	59.13	59.97	7.41			(presented on 4-17-04)
LH	LAB CORP AMERICA	39.93			1.4%		
CNCT	CONNETICS	20.31	38.35		-4.0%		
EMBX	EMBREX		23.00		13.2%		
GILD	GILEAD	12.16	14.11		16.0%		
		63.33	65.70		3.7%		
IMMU	IMMUNOMEDICS	5.42	4.48		-17.3%		
MRK	MERCK	46.59	45.55		-2.2%		
VXGNe	VAXGEN	14.24	13.81		-3.0%	3.1%	
ВА	BOEING	43.40	50.26		15.8%		
LMT	LOCKHEED	46.86	54.52		16.3%		
NC	NACCO	85.95	93.96		9.3%	13.8%	
		AVERAGE ABOVE:		•	4.5%		
		,			150		448
	SPX	1093.56	4445 44		0.00/		W To Call
	NDX		1115.14		2.0%		\ \ \ \ \ \ \ \ \ \ \ \ \ \ \ \ \ \ \
	NUA	1408.17	1428.68		1.5%		

Performance of the stock and sector picks presented 5-20-04. Of the 6 sectors, 4 beat the S&P 500 and Nasdaq 100. The average stock outperformed the SP by 2.5%, the ND100 by 2.6% and the RU2000 by 1.4%

562.69

545.81

RUT

3.1%